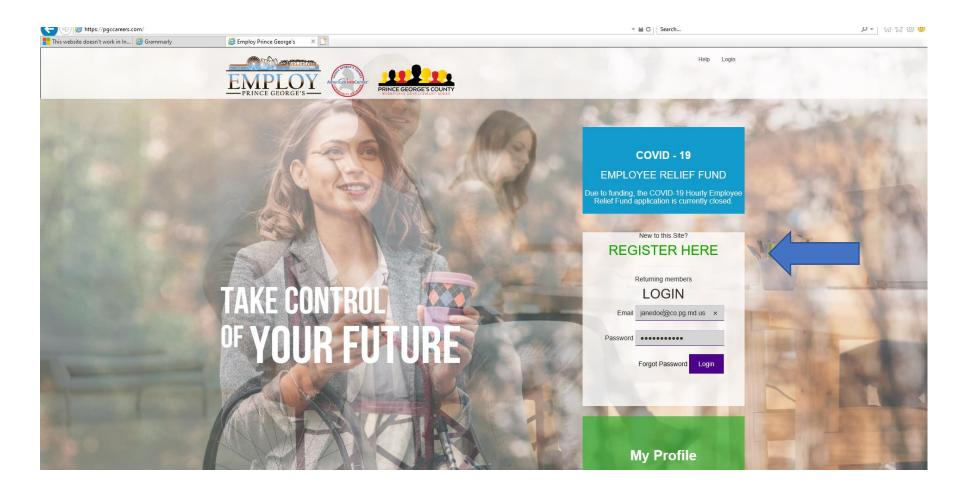
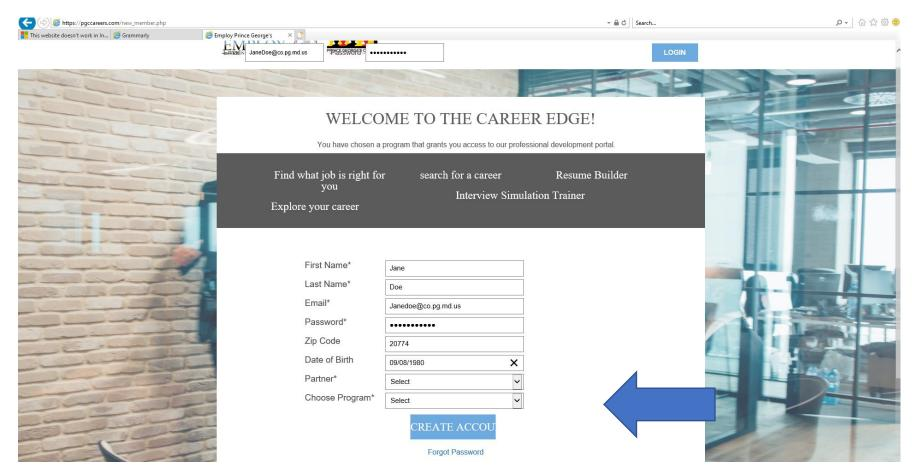
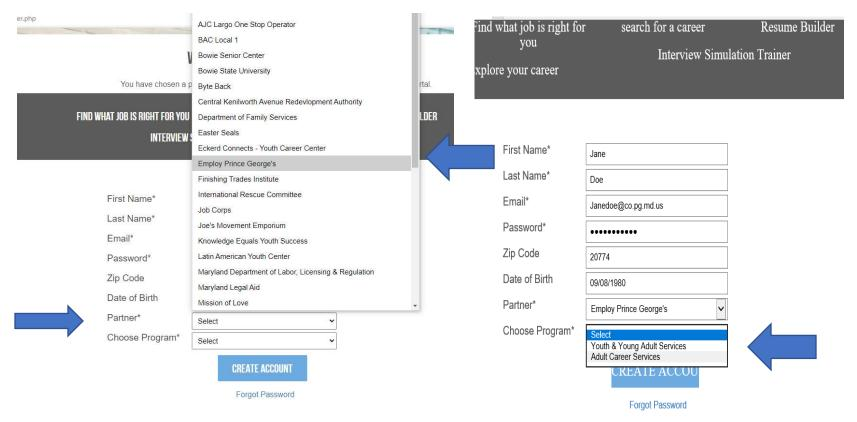
Create your profile on Career Edge <a href="https://pgccareers.com">https://pgccareers.com</a>





Enter your information to create your account, below you will find two additional screen shots to assist in selecting the correct partner and program when creating your account.

## Please note that we are your Partners



The Youth & Young Adult Services program assist youth between the ages of 18-24

The Adult Career Services Program assist everyone over the age of 24.

Once you create your account and select your program

Complete Steps 1-4 If you attended the Wednesday information session
or watched the video embedded in the email you have completed step 1.

STEP 2 Register with the Maryland Workforce Exchange STEP 3 Upland this following discurrents have: Acceptable documents under each request. All documents must be carrent within 60 days of the application date 3. Social Sociality Number Seek (SEE) 4. most of basels in Sector pr of PRI in basel STEP 4 2. Error Your D'Not Scores

Once you have completed all 4 steps click the "I've Completed Step 4" field below so we can receive an alert that you are ready attend the discovery session and meet with your assigned career consultant.

